Orientation - Students in Online Programs

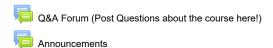
Your progress (?)

PLEASE NOTE: This course is designed for students in online programs. If you are an on-campus student taking an online course, please access your orientation course here: Orientation - Campus Students Taking Online Courses



Welcome to UL Lafayette Online Learning! This course is set up to prepare you for your online degree program. It contains a combination of important information you need to know prior to beginning classes, as well as tips that will make online learning easier to fit into your busy schedule.

Instructors set up their courses in a variety of formats. This orientation is set up in a self-guided format, with no instructor, so if you have any questions post them in the Q&A Forum below and an Online Learning team member will reply within 24 hours Monday through Friday.



Getting Started

Start Here

To accomplish this module's objectives, you will need to complete the following tasks:



Module 1 - Assess Your Online Learning Infrastructure

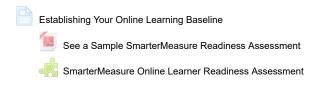
Module 1

To accomplish this module's objectives, complete the following course assets:



Learn Your Online Learning Strengths and Weaknesses





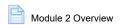
Configure Your Computer



Module 2 - Maximize Your Learning Environment

Module 2

To accomplish this module's objectives, complete the following course assets:



Personal Learning Environment

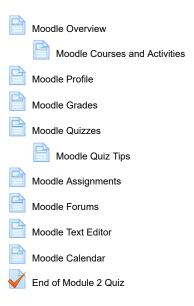
Your self-motivation, self-discipline, mindset, and level of participation are factors that will affect your success more than any other factors. We have compiled best practices from students and teachers for your use, as well as a video on mindset to help you drive your online learning success.



Virtual Learning Environment

Moodle is your online classroom, sometimes referred to as a Learning Management System or LMS. Occasionally you will be asked to go to sites outside of Moodle, but since the majority of your learning takes place here, you will find it helpful to understand the major components of Moodle. Depending on your learning style, you can use this link to access the full Moodle user's guide with how-to steps for everything in Moodle, or you can click on the videos below to watch short videos.


(Please note that these Moodle videos are best viewed in full screen mode. Once the video begins playing, hover and click on the full screen box in the right hand lower corner of the video. When done, press the Escape button to return to the course.)



Module 3 - Prepare for Course Requirements

Module 3

To accomplish this module's objectives, complete the following course assets:

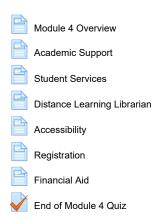


Module 4 - Use Support Services

Electronically Sign the Academic Honesty Policy

Module 4

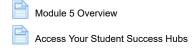
To accomplish this module's objectives, complete the following course assets:



Module 5 - Benefit From Your Student Success Hub

Module 5

To accomplish this module's objectives, complete the following course assets:



Module 6 - Implement Career Strategies

Module 6

To accomplish this module's objectives, complete the following course assets:



Module 6 Overview



Career Services Tools



Module 6 Quiz

Module 7 - Complete Orientation and Take Next Steps

Module 7



Complete Orientation Survey - Online Programs



Complete Orientation Survey - RN-BSN



Module 7 Completion of Orientation



Next Steps



Certificate of Completion

Not available unless:

- You achieve a required score in End of Module 2 Quiz
- You achieve a required score in End of Module 3 Quiz
- The activity Establishing Your Online Learning Baseline is marked complete
- The activity Computer Configuration is marked complete
- The activity Electronically Sign the Academic Honesty Policy is marked complete
- You achieve a required score in End of Module 4 Quiz
- The activity Module 5 Overview is marked complete
- You achieve a required score in Module 6 Quiz
- The activity Complete Orientation Survey Online Programs is marked complete



Certificate of Completion - RN to BSN